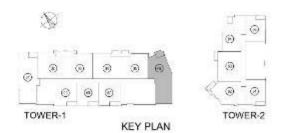




3 Bedroom-Type-01 Unit 01Tower 1, Levels: LO2-L21

	50.F.	SO.M.
UNIT AREA	1637,050	162.16
BALCONY AREA	89.73	7.50
TOTAL AREA	1718.68	159.66





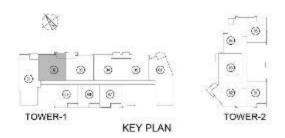


3 Bedroom-Type-02 Unit 06 Tower 1, Levels: LO2-L21

	8Q.F.	BO.M.
UNIT AREA	1034.190	151.82
BALCONY AREA	70.288	6.53
TOTAL AREA	1704.478	158.35



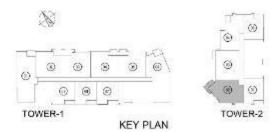


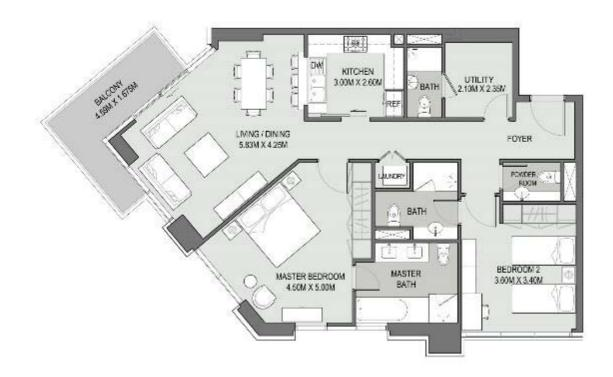


2 Bedroom-Type-01 Unit 02 Tower 1, Levels: LO2-L21

	8Q.F.	SQ.M.
INIT AREA	1205.763	112.02
BALCONY AREA	90.417	8.40
TOTAL AREA	1296.20	120.42





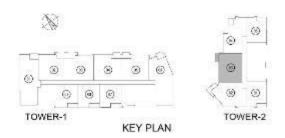


2 Bedroom-Type-02 Unit 02 Tower 2, Levels: LO2-L20

	8Q.F.	SQ.M.
UNIT AREA	1212.026	112.60
BALCONY AREA	96.583	8.97
TOTAL AREA	1208.576	121.67





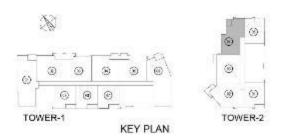


2 Bedroom-Type-03 Unit 03 Tower 2, Levels: LO2-L20

	8Q.F.	SQ.M.
UNIT AREA	1243.995	115.57
BALCONY AREA	59,094	5.49
TOTAL AREA	1203.085	121.00



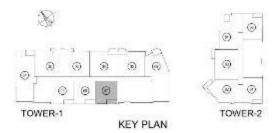




2 Bedroom-Type-04 Unit 04 Tower 2, Levels: LO2-L20

	8Q.F.	SQ.M.
UNIT AREA	1163,803	108.12
BALCONY AREA	54.573	5.07
TOTAL AREA	1218.376	113.19



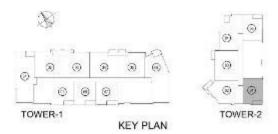




1 Bedroom-Type-01 Unit 07 Tower 1, Levels: LO2-L21

	8Q.F.	SQ.M.
UNIT AREA	810.098	75.26
BALCONY AREA	67.706	6.25
TOTAL AREA	877.803	81.55





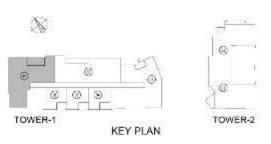


1 Bedroom-Type-02 Unit 01 Tower 2, Levels: LO2-L20

	8Q.F.	SQ.M.
UNIT AREA	800,841	74.40
BALCONY AREA	54.358	5.05
TOTAL AREA	355,199	79.45



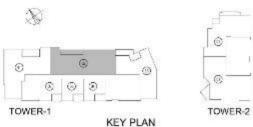


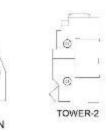


3 Bedroom Penthouse-Type- 01 Unit 01 Tower 1, Level: L22

	8Q.F.	SQ.M.
UNIT AREA	2793.190	259.49
TERRACE AREA	234,224	21.76
TOTAL AREA	3027.374	281.25





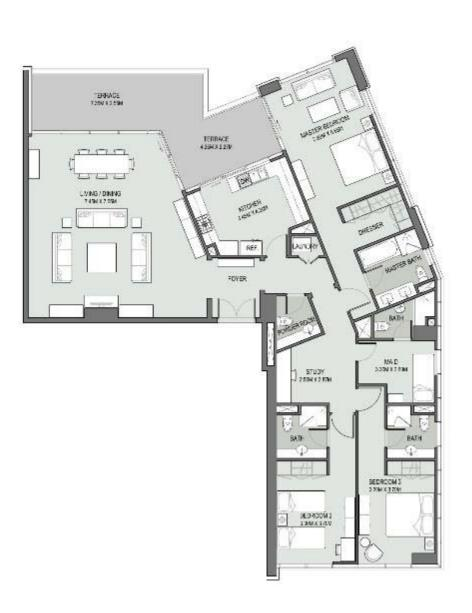


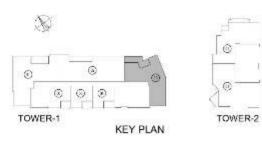


3 Bedroom Penthouse-Type-02 Unit 02 Tower 1, Level: L22

	8Q.F.	SQ.M.
UNIT AREA	2828.671	262.79
TERRACE AREA	210.543	19.56
TOTAL AREA	3039.214	282.35







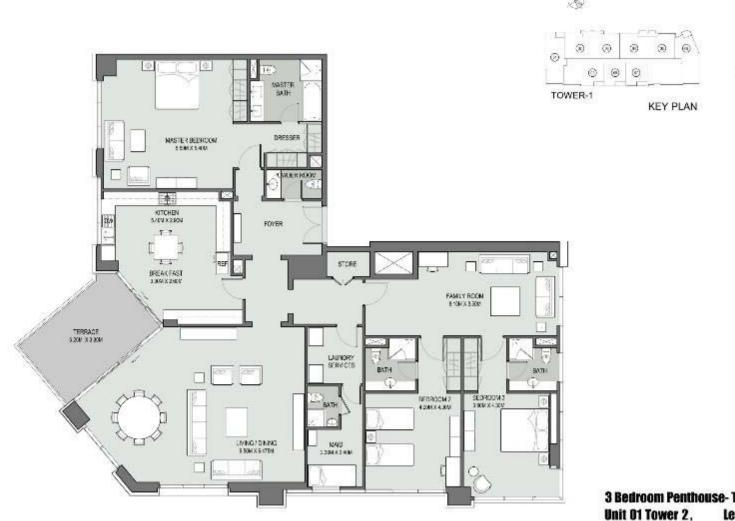
3 Bedroom Penthouse-Type-03 Unit 03 Tower 1, Level: L22

	8Q.F.	SQ.M.
UNIT AREA	2168.946	201.50
TERRACE AREA	209.131	27.79
TOTAL AREA	2468.077	229.29



0

TOWER-2

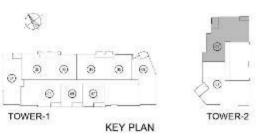


3 Bedroom Penthouse-Type-04 Level: L 21

	8Q.F.	SQ.M.
UNIT AREA	2818.445	261.84
TERRACE AREA	176,744	16.42
TOTAL AREA	2095.180	278.20



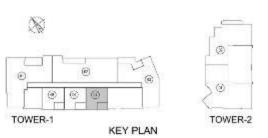




3 Bedroom Penthouse-Type-05 Unit 02 Tower 2, Level : L 21

	8Q.F.	SQ.M.
UNIT AREA	2322.010	215.72
TERRACE AREA	207.637	19.29
TOTAL AREA	2529.647	235.01









UPPER LEVEL

LOWER LEVEL

1 Bedroom Duplex Unit 04 Tower 1, Level : L 22

annings-	BQ.F.	8Q.M.
UNIT AREA	1231.078	114.37
TERRACE AREA	130.138	12.09
TOTAL AREA	1361,214	125,46